

Men's Basketball Media Game Notes



Exhibition Game #1 Emporia State Hornets (0-0, 0-0 MIAA) at Arkansas Razorbacks (0-0, 0-0 SEC)

Series Record: First Meeting Last Meeting: First Meeting

Friday, Nov. 4, 2016 • 7:00 p.m. • Fayetteville, Ark. • Bud Walton Arena (19,200) Radio: KFFX 104.9FM (6:40 p.m.) Internet Audio: kvoe.com

Television: None Internet Video: None

Up Next: at #3 Kansas • Nov. 6, 2016 • 7:00 p.m. • Lawrence, Kan. • Allen Fieldhouse (16,300)

Em	Emporia State "Hornets"								
	•	Pos.	Hgt.	CI.	PPG	RPG	<u>Hometown</u>		
03	Tyler Jordan	G	6-2	Sr.			Ballwin, Mo.		
10	Jay Temaat	G	6-4	Sr.			Lenexa, Kan.		
21	Jevon Taylor	G	6-4	Sr.			Denver, Colo.		
30	Josh Pedersen	F	6-7	Sr.			Olathe, Kan.		
33	Terrence Sardin	F	6-8	Sr.			Chicago, III.		
Coa	ach: Shaun Vandiver (C	olorado	2002) 6	5-77 at E	mporia Stat	te (Sixth Y	′ear)		
Ark	ansas "Razorbacks"								
		Pos.	Hgt.	CI.	PPG	RPG	<u>Hometown</u>		
00	Jaylen Barford	G	6-3	Jr.			Jackson, Tenn.		
03	Dusty Hannahs	G	6-3	Sr.	16.5	2.4	Little Rock, Ark.		
04	Daryl Macon	G	6-3	Jr.			Little Rock, Ark.		
13	Dustin Thomas	F	6-8	Jr.			Texarkana, Texas		
33	Moses Kingsley	С	6-10	Sr.	15.9	9.3	Abuja Nigeria		
Coa	ach: Mike Anderson (Tu	lsa 198	2) 102-6	4 at Arkai	nsas (6th Ye	ear); 302-	162 overall (15th Year)		

GETTING STARTED

Emporia State makes their 2016-17 debut with an exhibition game at NCAA Division I Arkansas on Friday night before taking on #3 Kansas on Sunday afternoon.

PLAYING WITH THE BIG BOYS

Emporia State has played 30 games against Division-I teams since 2000 with 25 in exhibition action. Last year the Hornets played Kansas State in exhibition action and Wichita State in the regular season game for the Shockers. The Hornets defeated UMKC 81-76 on November 8, 2013 in what was a regular season game for the Kangaroos for their last win against a Division I team.

THE COACHES

Shaun Vandiver is 65-77 in his sixth season at Emporia State. A first round draft pick by the Golden State Warriors in 1991 he spent ten years as an assistant coach at the NCAA Division I level. As a player he led Hutchinson CC to the 1988 NJCAA National Championship before earning first-team All-Big 8 honors at Colorado. This is his first meeting with Arkansas.

Mike Anderson is 102-64 in his sixth season at Arkansas and has a 302-192 record in 14 years as a head coach with the Razorbacks. Missouri and UAB.

ABOUT THE HORNETS

Emporia State went 13-16, 10-12 in the MIAA last year. The Hornets return the most experienced senior class in school history to start the 2016-17 season. Five seniors that have combined to play in 411 games with 133 starts are joined by three other players that includes the leading returning scorer from last year. Emporia State was picked to finish 11th in the MIAA Preseason Coaches Poll.

ABOUT THE RAZORBACKS

Arkansas went 16-16 last year and 9-9 in the SEC. They defeated Central Missouri 87-60 in their first exhibition game, outscoring the Mules 46-29 in the second half. Dusty Hannahs had 17 points in the exhibition game win. As a team the Razorbacks went just one of 18 from the three-point line after hitting .397 from behind the arc last year. Arklansas is picked to finish fifth in the SEC Preseason Media Poll.

THE SERIES

This is the first meeting between Emporia State and Arkansas.

UP NEXT

Emporia State travels to #3 Kansas on Sunday night for their final exhibition game.

	:	2016-17 Schedule & Resu	ults	
	DATE		E/RESU	
	Nov. 4			.m.
	Nov. 6	at %University of Kansas		
	MIAA/NS	SIC Challenge Sioux	Falls, S	S.D.
	Nov. 12	vs. Univ. of Souix Falls	8:00 p	.m.
	Nov. 13		3:00 p	.m.
П	Nov. 16	at Rockhurst University		
П	Nov. 19		7:30 p	
П	Nov. 22	at Northwestern Okla.	7:00 p	
П	Drury Th	anksgiving Classic Sprin		
П	Nov. 25	vs. Drury University	3:15 p	
П	Nov. 26	vs. Missouri S&T	1:00 p	
П	Nov. 29	vs. Central Christian	7:00 p	
П	Dec. 8	at NebKearney*	7:30 p	
П	Dec. 10	at Fort Hays State*	4:00 p	
П	Dec. 17	vs. Lincoln University*	7:30 p	
П	Dec. 19	vs. Lindenwood*	7:30 p	
П	Dec. 31	vs. Kansas Wesleyan	1:30 p	
П	Jan. 7	vs. Washburn*	7:30 p	
П	Jan. 12	at Central Oklahoma*	7:30 p	
П	Jan. 14	at Northeastern State*	3:30 p	
П	Jan. 18	vs. Pittsburg State*	7:30 p	
	Jan. 22	vs. Missouri Southern*	5:00 p	
	Jan. 25	at Central Missouri*	7:30 p	
	Jan. 28	at Southwest Baptist*	3:30 p	
	Feb. 1	vs. Fort Hays State*	7:30 p	
	Feb. 4	vs Nebraska-Kearney*	3:30 p	
	Feb. 8	at Northwest Missouri*	7:30 p	
	Feb. 11	at Missouri Western*	3:30 p	
	Feb. 14	at Washburn*	7:30 p	
		vs. Southwest Baptist*	7:30 p	
	Feb. 23		7:30 p	
	Feb. 25		3:30	o.m.
	*MIAA G			
		ion Game		
П	Home G			
Ш	Regional	l Opponent		

Media Contacts

ESU: Don Weast, Asst. AD/Media Relations (620) 344-6190 (Cell)

> (620) 341-5526 (Office) dweast@emporia.edu


UARK: David Beal, Associate Communications Director (479) 575-3114 (office)

jdb048@uark.edu POSTGAME INTERVIEW POLICY: Please give a list of player requests to a member of the ESU media relations staff before the end of the game. Selected players and Coach Vandiver will be available in the interview room of White Auditorium following a brief

WEBSITE: esuhornets.com TWITTER: @ESUSports

cooling off period.

FACEBOOK: facebook/ESUAthletics



Page 2

EMPORIA STATE
HORNETS

ESU'S RECORD IN 2015-16 WHEN
At Home8-5
On the Road
On a Neutral Court
Leading or tied at Half9-3
Trailing at Half
Leading with 5:00 left (regulation) 11-0
Trailing or Tied with 5:00 left2-16
ESU equals/outrebounds opponents6-6
ESU is outrebounded
ESU commits more turnovers/equal 2-3
Opponent commits more turnovers 11-13
ESU has more FT attempts or equal 4-3
Opp. has more free throw attempts 9-13
ESU shoots 50% or better 5-1
ESU shoots less than 50%8-15
Opponent shoots 50% or better4-10
Opponent shoots less than 50% 9-6
ESU shoots better/equal than opponent 8-2
Opponent shoots better than ESU5-14
ESU bench outscores opps or equal9-12
Opp. bench outscores ESU bench 4-4
ESU scores less than 60
ESU scores between 60-69 2-3
ESU scores between 70-79
ESU scores between 80-894-1
ESU scores between 90-99 0-1
ESU scores 100+ 0-0
Opponent scores less than 600-0
Opponent scores between 60-699-1
Opponent scores between 70-794-9
Opponent scores between 80-890-5
Opponent scores between 90-990-0
Opponent scores 100+0-1
Games decided by 3 points or less 2-4
Games decided by 4-9 points 6-7
Games decided by 10-19 points 4-5
Games decided by 20 or more points 1-0
In overtime games0-1
In double overtime games 0-0
On Mondays
On Tuesdays
On Wednesdays
On Thursdays
On Fridays1-0
On Saturdays
On Sundays
In November
In December
In January
In February
In March0-1
vs. NCAA Ranked opponents0-2

FRIENDLY CONFINES

Emporia State has won 143 of their last 192 games (.745) in White Auditorium. Thirtythree of the 49 losses have been by less than ten points. The have won 11 straight regular season non-conference home games. The Hornets are 365-162 (.693) since 1979 in White Auditorium. The Hornets have had 12 winning home records in the past 13 years in White Auditorium.

HISTORIC START

For the first time in their 25 years as members of the MIAA, Emporia State opened conference play with two road wins last year. Their four road wins in conference are tied for the third most road wins in 25 years of MIAA membership. The win at Neb.-Kearney was the first win in an MIAA opener since an 86-81 win at Northwest Missouri to begin the 2009-10 conference season. It was just the ninth time in 25 seasons that the Hornets have begun conference play at least 2-0 and the previous eight all had at least one home game in the first two played. It was the first time Emporia State opened conference play 2-0 since going 3-0 against Northwest Missouri, Missouri Western and Neb.-Omaha in White Auditorium to open the 2010-11 MIAA schedule. The best start to MIAA play for the Hornets came in 2006-07 as they won their first seven conference games on the way to a 16-0 start to the season. The Hornets lost their first three MIAA home games for the first time since going 0-9 in conference play at White Auditorium in 2000-01.

HORNETS RANK IN NATION IN ATTENDANCE

The Emporia State men's basketball team continued a string of 14 straight years ranking in the top 25 in attendance among the over 300 NCAA Division II basketball playing schools. The Hornets averaged 1,586 fans to 13 home games and were ranked 17th nationally. Emporia State outdrew 97 NCAA Division I schools during the 2015-16 school year, including two that made the NCAA Tournament and three that participated in the NIT Postseason Tournament.

The Hornets were among six MIAA teams in the top 25 nationally. As a conference the MIAA drew 286,670 fans to the 202 games to lead all Division II conference in average attendance at 1,419 fans per game. The MIAA's total attendance was better than ten NCAA Division I conferences. All three of the conferences in the NCAA Central Region ranked in the top ten of the Division II conferences in average attendance with 12 regional teams ranked in the top 25.

SLAYMAKER COURT

The court at William L. White Auditorium was formally named Ron Slaymaker Court at half-time of the Hornets win over Washburn on Feb. 28, 2014 after the City of Emporia approved a proclamation at their Feb. 20 city commission meeting.

IN THE RAFTERS

On February 22, 2014 All-American Dale Cushinberry (1966-69) joined the five Hornets who have had their jersey's retired to the wall of White Auditorium. He was an All-American for Emporia State and became the first Hornet with 1,000 points and 700 rebounds.

- •Wilbur Reeser (1944-48) Reeser was named an NAIB All-American and was the Hornets leading scorer as the won a conference championship in 1948.
- •Ron Slaymaker (Player 1954-60, Coach 1970-98) As a player Slaymaker was named All-Conference and All-American during the 1957-58 season. As a coach he won an ESU leading 464 games from 1970-98.
- Jim Fraley (1956-60) Fraley was the school's all-time leading scorer (1,509) until Brian Robinson broke his record in 1985. He was named Second-team NAIA All-American.
- Doug Glaysher (1960-64) Glaysher was named an All-American after leading the Hornets to the NAIA National Semi-finals in 1964. He graduated as the second leading scorer in ESU history.
- •Brian Robinson (1984-86) Robinson was named a first team All-American in both his junior and senior season. He is the ESU all-time leading scorer with 2,533 career points.



2015-16 MIAA Standings MIAA Overall

Northwest Missouri 19-3 0.864 27-6 0.818

Nebraska Kearneyy 14-8 0.636 21-12 0.636

Missouri Southern 14-8 0.636 18-12 0.600

Fort Hays State 13-9 0.591 20-11 0.645

Central Oklahoma 11-11 0.500 16-14 0.533

Washburn 11-11 0.500 15-13 0.536

Lincoln 11-11 0.500 16-14 0.533

Pittsburg State 11-11 0.500 16-14 0.533

Pittsburg State 11-11 0.500 16-14 0.533

Emporia State 10-12 0.455 13-16 0.448

Missouri Western 9-13 0.409 12-18 0.400

Central Missouri 8-14 0.364 14-15 0.483

Northeastern State 7-15 0.318 8-18 0.308

Southwest Baptist 5-17 0.227 10-18 0.357

NABC Top 25 November 1, 2016

INOVEILIBEI	1, 2010		
<u>Team</u>	Record	Pts	LW
1. West Libery (W.Va.) (1	1) 31-4	394	5
2. Lincoln Memorial, Tenr	າ 34-3	368	1
3. Bellarmine, Ky. (4)			15
4. Saginaw Valley State,			25
5. Alabama-Huntsville	25-8	276	NR
6. Northwest Missouri .	27-6	270	11
7. Wheeling Jesuit, W.Va	28-4	257	6
8. St. Thomas Aquinas, N	I.Y 27-5	242	NR
9. California Baptist	28-7	210	14
10. Tarleton State, Texas	24-9	201	NR
11. Chico State, Calif	22-7	195	20
12. Alaska Anchorage	21-11	189	NR
13. Southern Connecticu	t 22-8	185	NR
14. Kutztown, Pa	23-7	156	NR
15. Fort Lewis, Colo			4
16. Barry, Fla	26-7	115	19
17. Minnesota State	22-10	109	NR
18. Augustana, S.D	34-2	105	2
19. Angelo State, Texas .	25-7	98	16
20. Midwestern State, Te	xas 24-6	92	7
21. Colorado School of M	lines . 24-8	91	NR
22. Drury, Mo	19-8	81	NR
23. UAFS	23-9	76	NR
24. Indiana, Pa			NR
25. Fairmont State, W.Va	. (1) 25-5	62	8
Others receiving votes	: Queens	(N.C.	.) 55,
Western Oregon 44, In	dianapolis	42,	Delta
State 41, Montevallo 32	2, West Te	exas	A&M
32, Kentucky Wesleyan	31, Lander	· 31,	West
Georgia 31, Southern	New Ham	oshire	e 28,
Azusa Pacific 24, MSU	Moorhead	17 E	ckerd
16, Philadelphia 16, Quin	cy 15, Sea	ttle P	acific
15, Stonehill 13, Lewis 1	12, East St	trouds	sburg
11, Wisconsin-Parkside 1			
Washington 9, Wingate			
Benedict 7, Ashland			
Virginia Union 6, Dixie 9			
(Okla.) 4, Dallas Baptist			
Point Loma 2, Metro S	tate-Denve	r 1,	West
Florida 1.			

MIAA Teams in Bold

NCAA Central Region in Italics

THE BENTLEY OF BICYCLES

Forward Josh Pedersen (Sr./Overland Park, Kan.) is in his fourth year with the Hornets.

Last year he scored 15 points with three rebounds against Washburn. He had a career high 23 points on eight of ten shooting from the field including a perfect three of three from beyond the arc at Ft. Hays State. He was named to the All-Tournament team at the Pak-A-Sak Classic after scoring 15 points with four rebounds against West Texas A&M.

He made 21 straight free throws from the Lindenwood game on Jan. 5, 2015 through the final game of the year against Pittsburg State as a sophomore. He had 11 points and four rebounds at Neb.-Kearney. He had a career high nine rebounds against Washburn. He had 11 points and seven rebounds at Mo. Southern. He had 15 points and six rebounds at Newman.

As a freshman he scored nine points with five rebounds at Central Oklahoma. He was eight for eight from the free throw line against Pittsburg State. He scored a then career high 12 points against Newman and twice tied the score on a pair of free throws in the final three minutes.

TAYLOR MADE

Guard Jevon Taylor (Sr./Denver, Colo.) is in his fourth year at Emporia State.

Last year he scored ten points in 13 minutes against Northeastern State. He hit three of four three-pointers for 11 points against Pittsburg State. He scored a season high 12 points and was three of nine from the three point line against Lincoln. In the first nine games of the regular season he was just two of 15 from the field and one of 11 from the three-point line for seven points. After that he went 27 of 62 (.435) from behind the arc. He had six points and was four of four from the line at Kansas State.

He was seventh in the MIAA in three-point percentage and eighth in the league in made three-pointers as a sophomore. He had 12 points and a career high six rebounds against Neb.-Kearney. He had a team high 13 points at Pittsburg State. He matched his career high with 20 points on five of six shooting from the arc at Central Missouri. He was six of eight from behind the three point line for 18 points against Sterling. He was five of eight from beyond the arc against McPherson for 17 points. He had a team high 14 points at Southwest Baptist and was nine of nine from the free throw line. He scored 17 points and was five of eight from the three-point line against Rockhurst. He had 13 points on five of seven shooting against Northwest Missouri. He was four of five from the field for 14 points against West Texas A&M. He scored 14 points and was five of eight from the field at Newman. He scored 11 points off the bench against St. Cloud State.

He scored 19 points with four made three-pointers in his first career start at Lincoln as a freshman. He scored a then career high 20 points on six of seven shooting from the field at Northwest Missouri. He was five of seven from behind the three-point line for 15 points against Southeastern Oklahoma. He scored 12 points against Mary and had ten points and four rebounds at Alaska.

JORDANAIRRE

Guard Tyler Jordan (Sr./Ballwin, Mo.) is in his fourth year at Emporia State.

He had a season high 13 points on four of seven shooting and added two assists, a block and a steal against Northeastern State last year. He had four points and four rebounds in a then season high 15 minutes against Northwest Missouri.

He had eight points, four rebounds and three assists at Central Oklahoma as a sophomore. He scored a career high 15 points with eight rebounds, and three assists against Sterling. He had a career high 11 rebounds at Southwest Baptist. He scored ten points against Eastern New Mexico. As a freshman he scored ten points with seven rebounds at Ft. Hays State. He scored 11 points on four of five shooting with three assists at Northwest Missouri. He dished a career high seven assists and had five rebounds against McPherson. He had seven points, three rebounds, two assists and two steals in the exhibition game at Oklahoma State as a freshman.

TEMAAT MIGHT

Guard Jay Temaat (Sr./Lenexa, Kan.) is in his fourth year with the Hornets.

As a junior he matched his career high with four assists against Pittsburg State. He scored nine points against Missouri Western. He scored 11 points against Lindenwood. He scored 14 points against Central Missouri. He scored 12 points with four rebounds and three assists at West Texas A&M. He had 14 points on five of seven shooting with four assists against Northwestern Oklahoma. He had 11 points and was three of seven from behind the arc against Sioux Falls.

He was 13th in the MIAA in made three-pointers as a sophomore. He was four of six from the three-point line for 12 points at Neb.-Kearney. He had 20 points on five of seven shooting against Central Oklahoma. He scored 14 points, including the game winner at the buzzer to go with a career high seven rebounds against Washburn. He had a career high 21 points on seven of ten shooting from behind the three point line against Rockhurst. He scored 21 points against Eastern New Mexico. He led all scorers with 16 points off the bench at Kansas.

As a freshman he scored 12 points, going three of four from the three-point arc and three of three from the free throw line against Pittsburg State. He scored 18 points on six of nine shooting with five three-pointers in 14 minutes against McPherson. He was the leading scorer for the Hornets at Oklahoma State with 12 points in 13 minutes, hitting three three pointers against the Cowboys.



Hornets at Home in the MIAA					
Year MIAA I	Record Tot. A	ve. MIAA Ave.			
1991-92 4-	-4 1,37	9 1,687			
1992-93 6-	-2 1,38	1,500			
1993-94 5-	-3 1,80	7 1,827			
1994-95 4-	-4 1,22	.8 1,193			
1995-96 6-	-2 1,36	7 1,547			
1996-97 6-	-3 1,15	5 1,361			
1997-98 3-	-5 1,47	'1 1,916			
1998-99 1·	-7 1,38	1,633			
1999-00 5-	-4 1,28	1,491			
2000-01 0-	-9 1,19	3 1,412			
2001-02 3-	-6 1,40	6 1,467			
2002-03 8-	-1 1,95	8 2,520			
2003-04 9-	-0 2,30	7 2,924			
2004-05 5	-4 2,35	9 3,197			
2005-06 4-	-4 2,17	1 2,969			
2006-07 6-	-3 2,19	4 2,974			
2007-08 4-	-5 2,15	6 2,580			
2008-09 8-	-2 2,08	3 2,401			
2009-10 6-	-4 1,95	2,270			
2010-118	-3 1,75	9 1,776			
2011-12 3·	,	2,085			
2012-13 6-	-3 1,67	'8 1,946			
2013-14 8-	-2 1,61	5 1,862			
2014-15 6-	<u>-5 1,58</u>	6 1,688			
TOTAL 127-97	(.570) 1,66	1,971			

ESU COACHING HISTORY						
Coach	W-L	Pct.	Years			
Ron Slaymaker	452-348	.565	1970-98			
Gus Fish	323-279	.537	1946-70			
David Moe	162-126	.563	2001-11			
Vic Trusler	103-69	.599	1923-25, 27-36			
Paul Kutnick	64-60	.516	1936-43			
Shaun Vandiver	65-77	.492	2011-present			
Bill Hargiss	42-14	.750	1914-16, 17-23			
Marc Comstock	33-49	.402	1998-2001			
Fred Honhart	27-10	.730	1909-12			
A.A. Schabinger	24-9	.727	1920-22			
Lloyd McGahn	22-13	.629	1925-27			
Paul Sampson	20-8	.714	1907-09			
George Crispin	14-17	.452	1912-14			
G. Babb	11-5	.688	1906-07			
H.D. McChesney	10-16	.385	1916-17			
Earl Carney	9-27	.250	1901-07			
	1380-1127		1901-Present			
ECLI did not play bookethal	lin 1010 20 or 1	042 46 4	tue to MAA/Land MAA/II			

SU did not play basketball in 1918-20 or 1943-46 due to WWI and WW

WINDY CITY WILDMAN

Forward Terrence Sardin (Sr./Chicago, III.) is in his fourth season at Emporia State.

As a junior last year he pulled four rebounds in eight minutes against Northeastern State. He scored four points and had two blocks at Ft. Hays State. He had eight points and three rebounds in ten minutes off the bench against Eastern New Mexico. He got the start in the exhibition game at Wichita State and scored six points on three of four shooting from the field with a blocked shot.

He was ranked 13th in the MIAA in blocked shots as a sophomore. He had three rebounds and two blocks in 17 minutes at Central Oklahoma. He pulled six rebounds at Pittsburg State. He tied his career high with ten points against Lincoln. He had a career high eight rebounds at Mo. Southern. He had four points and a then career high seven rebounds at Southwest Baptist. He had a career high four steals against West Texas A&M. He had a career high ten points and six rebounds at Northwestern Oklahoma. He led Emporia State with a game high nine rebounds against Kansas and scored four points.

He had a career high four blocked shots against Neb.-Kearney as a freshman.

KID IN THE HALL

Guard Brandon Hall (So./Arlington, Texas) is in his third year at Emporia State. As a redshirt freshman last year scored 15 points off the bench against Missouri Southern after starting the previous five games. He scored ten points and had four assists at Washburn. He scored six points and was four of five from the free throw line in his first start against Northwest Missouri. He scored 13 points at Central Oklahoma. He had 19 points and a career high seven assists at Neb.-Kearney. He scored 18 points on nine of 13 shooting at West Texas A&M. He had 15 points and hit nine of 11 free throws against Eastern New Mexico. He was eight of 13 from the field, two of three from behind the arc, for 23 points against Southwest Minnesota. He scored 17 points, all in the second half, with two assists in his Hornet debut against Sioux Falls.

He is ranked eighth in freshman scoring at Emporia State with 234 points.

He was a first-team All-District performer at Bowie HS before redshirting for the Hornets.

BIG FISH

Forward Bradley Fisher (Jr./Chorley, England) is in his second year at Emporia State.

Last year he started ten of 13 games he played in. He had two rebounds against Northeastern State. He pulled three rebounds in four minutes at Pittsburg State. He had two rebounds and a block at Missouri Southern. He scored four points with two blocks against Central Missouri. He scored four points with three rebounds at Neb.-Kearney. He had three rebounds in nine minutes against Northwestern Oklahoma.

He is a 7-0 transfer from Montana State. He played in 11 games with one start for the Bobcats.


NEWBIES

Several newcomers will be counted on to contribute for the Hornets. Brian Morton from Lansing (Mich.) CC, Stephaun Limuel from Jacksonville College, Jawan Emery from Hutchinson CC and Garin Vandiver from Neosho CC along with Jaylen Lowe from Northeastern Okla. A&M are transfers for Emporia State. Lowe will not join the basketball team until the end of the Hornet football team's season. Malik McLemore from Plano, Texas, Duncan Fort from Osage City, Kan., and Jack Dale from Tonganoxie, Kan. will join red-shirt Danny Hodge in the freshman class.

2016	2016-17 Emporia State Men's Basketball Roster									
No.	Name	Р	Ht	Wt	CI	Hometown	PPG	RPG	Previous School	Notes
00	Brian Morton	G	6-1	180	Jr.	Lansing, Mich.			Lansing CC	Transfer from Lansing CC
01	Stephaun Limuel	F	6-6	200	Jr	Rosharon, Texas			Jacksonville College	Transfer from Jacksonville College
02	Malik McLemore	G	6-3	180	Fr.	Plano, Texas			Plano West HS	
03	Tyler Jordan	G	6-2	175	Sr.	Ballwin, Mo.	0.0	0.0	Eureka HS	Had 11 rebounds at SBU
04	Jaylen Lowe	G	6-0	200	Jr.	Owasso, Okla.			Northeastern Okla. A&M	Now playing football for Hornets
05	Brandon Hall	G	5-11	180	So.	Arlington, Texas	16.4	2.2	Bowie HS	Had 17 pts in 2nd half vs. Sioux Falls
<u>10</u>	Jay Temaat	G	6-4	170	Sr.	Lenexa, Kan.	9.4	2.0	Shawnee Mission West HS	7 of 10 on 3ptrs vs Rockhurst
<u>12</u>	Danny Hodge	G	5-11	165	Frl	RSpring Hill, Kan.			Spring Hill HS	Redshirted last season at ESU
<u>14</u>	Duncan Fort	F	6-5	200	Fr.	Osage City, Kan.			Osage City HS	Son of former Hornet Dennis Fort
21	Jevon Taylor	G	6-4	175	Sr.	Denver, Colo.	1.0	1.4	George Washington HS	Tied career high with 20 pts at UCM
30	Josh Pedersen	F	6-7	190	Sr.	Overland Park, Kan.	7.2	3.0	Shawnee Mission South HS	Career high 15 pts, 6 reb at Newman
<u>32</u>	Jawan Emery	F	6-7	200	Jr.	Olathe, Kan.			Hutchinson CC	Transfer from Hutch CC
33	Terrence Sardin	F	6-8	190	Sr.	Chicago, III.	1.6	1.0	Perspectives Academy	10 pts, 6 reb at NWOSU
34	Garin Vandiver	F	6-5	250	Jr.	Emporia, Kan.			Neosho CC	Son of ESU Coach Shaun Vandiver
<u>35</u>	Jack Dale	G	6-2	190	Fr.	Tonganoxie, Kan.			Basehor-Linwood HS	
42	Bradley Fisher	С	7-0	265	So.	Chorley, England	1.2	8.0	Montana State	Played in 11 games for the Bobcats
1	10 101 1/			0000			. 0			E: (D

Head Coach: Shaun Vandiver (Colorado 2002) 65-77 in sixth season at Emporia State

Assistant Coach: Dwayne Paul Graduate Assistant: Kyle Lakin



Page 5

EMPORIA STATE HORNETS

#42 BRADLEY FISHER

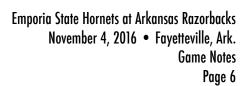
Points 4 (2x) last vs. Central Mo. (12/12/15) FG Made.....2 vs. Central Mo. (12/12/15) FT Made.....2 at Neb.-Keamey (12/03/15) Rebounds......3 (3x) last at Pitt State (12/19/15) Blocks.....2 vs. Central Mo. (12/12/15)

HORNET CA #03 TYLER JORDAN	REER HIGHS #42 BRADLEY
Points15 vs. Sterling (12/31/14)	Points 4 (
FG Made	•
3FG Made 2 (2x) last vs. ENMU (11/28/14)	FT Made
FT Made6 (2x) last at Mo. Southern (12/20/14)	Rebounds
Rebounds 11 at Southwest Baptist (12/13/14)	Blocks
Assists	Diooro
Steals3 vs. Lincoln (01/03/15)	
#05 BRANDON HALL	
Points23 vs. Southwest Minnesota (11/15/15)	
FG Made9 at West Texas A&M (11/28/15)	
3FG Made2 (2x) last vs. MSSU2 (02/03/16)	
FT Made9 vs. ENMU (11/27/15)	
Rebounds6 vs. Central Mo. (12/12/15)	
Assists 7 at NebKearney (12/03/15)	
Steals2 at Ft. Hays State (12/05/15)	
#10 JAY TEMAAT	
Points21 (2x) last vs. Rockhurst (12/06/14)	
FG Made7 (3x) last vs. PSU2 (02/25/15)	
3FGM7 vs. Rockhurst (12/06/14)	
FT Made9 vs. Eastern New Mexico (11/28/14)	
Rebounds7 vs. Washburn (02/04/15)	
Assists4 (3x) last vs. PSU2 (02/06/16)	
Steals2 (4x) last vs. Washburn (02/04/15)	
#21 JEVON TAYLOR	
Points20 (2x) last at Central Mo. (01/10/15)	
FG Made6 (6x) last at Central Mo. (01/10/15)	
3FGM6 vs. Sterling (12/31/14)	
FT Made9 at Southwest Baptist (12/13/14)	
Rebounds6 vs. NebKearney (02/01/15)	
Assists2 (7x) last vs. Central Okla.2 (02/17/16)	
Steals3 vs. Mo. Southern2 (02/06/16)	
#30 JOSH PEDERSEN	
Points23 at Ft. Hays State (12/05/15)	
FG Made8 at Ft. Hays State (12/05/15)	
3FGM3 at Ft. Hays State (12/05/15)	
FT Made8 (3x) last at WTA&MU (11/28/15)	
Rebounds9 vs. Washburn (02/04/15)	
Assists4 vs. Eastern New Mexico (11/28/14)	
Steals3 vs. SE Okla. (11/29/13)	
Blocks2 (5x) last vs. Central Okla.2 (02/17/16)	
#33 TERRENCE SARDIN	
Points	
FG Made 4 (3x) last vs. ENMU (11/27/15)	
FT Made5 vs. Bethel (11/18/13)	
Rebounds8 at Mo. Southern (12/20/14)	

Blocks......4 vs. Neb.-Kearney2 (02/19/14) Steals.....4 at West Texas A&M (11/29/14)

П	ESU	10-0 or	better runs in 2015-16				
10	-0	1:01	vs. Northwestern Okla.				
12	-0	1:58	vs. Eastern New Mexico				
11-	-0	2:32	at Ft. Hays State				
11-	-0	3:05	vs. Northwest Missouri				
11-	-0	2:25	vs. Northwest Missouri				
13	-0	2:07	vs. Missouri Western				
10	-0	1:25	at Washburn				
10	-0	3:09	at Central Missouri				
10	-0	1:50	vs. Pittsburg State2				
11-	-0	2:54	vs. Pittsburg State2				
12	-0	2:49	vs. Southwest Baptist2				
12	-0	2:44	at Lincoln2				
10	-0	1:53	at Lincoln2				
10	-0	3:20	vs. Northeastern State2				
10	-0	2:20	vs. Northeastern State2				
10	-0	2:44#	at Northwest Missouri2				
13	-0	3:35	at Lincoln3				
*Fi	om S	Start of	Game				
#S	pans	Halftim	ne				
^S	^Spans regulation to overtime						

ESU Milestone wins						
Coach Earl Carney						
1. vs. Florence	43-10	1901-02				
Coach Bill Hargiss						
100. vs. Oklahoma	NA	1915-16				
Coach Vic Trusler						
200. vs. Washburn	43-19	1926-27				
Coach Paul Kutnick						
300. vs. Tulsa	37-25	1938-39				
Coach Gus Fish						
400. vs. Benedictine	72-59	1948-49				
500. vs. Pittsburg State	76-65	1957-58				
600. vs. Southwest Mo.	.85-65	1963-64				
Coach Ron Slaymake	r					
700. vs. NebOmaha	66-65	1973-74				
800. Southwestern	69-68	1979-80				
900. Friends	91-70	1985-86				
1000. @ Hawaii-Hilo	77-71	1989-90				
1100. @Lincoln	73-59	1995-96				
Coach David Moe						
1200. Vennard	105-33	2004-05				
1300. Lincoln	77-67	2010-11				
Emporia State is ranked	d 16th ir	n all-time				
wins at the NCAA Division II level.						





ESU 1,000-Point Club	
1. Brian Robinson (1983-86)	2.533
2. James McCallop (1990-94)	
3. Howard Bonser (1987-91)	
4. Eddie Williams (1989-92)	
5. Jim Fraley (1957-61)	
6. George Jerman (1977-80)	
7. Sean Robbins (1990-91, 93-95)	
8. Andy Uphoff (1989-93)	1,373
9. Dale Cushinberry (1966-69)	1,352
10. Shawn Herrman (2002-06)	1,331
11. Doug Glaysher (1960-64)	1,308
12. Wes Book (2004-08)	
13. John Hughes (1982-86)	1,266
14. TERRENCE MOORE (2012-)	1,231
15. Marvin Chatman (1985-87)	
16. Ryan Sprecker (1985-89)	
17. Davey Babb (1973-77)	
18. Dennis Smith (1964-67)	
19. Cleo Gardner (1975-77)	
20. Ron Boline (1974-78)	
21. DeAndre Townsend (2006-08) .	-
22. Dennis Supple (1970-74)	
23. Dale Northup (1969-72)	
24. Jim Biggs (1982-86)	1,002
MIAA era players in Bold	

ESU Freshman Scoring	
(since 1982)	
1. Sean Robbins (1990-91)	507
2. James McCallop (1990-91)	455
3. Howard Bonser (1987-88)	358
4. Brady Webb (2001-02)	335
5. Wes Book (2004-05)	323
6. Shawn Herrman (2002-03)	274
7. Scott Harkess (1995-96)	268
8. Brandon Hall (2015-16)	224
9. Jarrod Doonan (1998-99)	213
10. Raymond Briggs (1999-2000).	201
MIAA era players in Bold	

2015-16 ESU	J Free Throv	vs
in the Las	st 5:00/OT	
01 Joshua Oswald	16 of 18	.889
03 Tyler Jordan	1 of 3	.333
04 Kevin Allen	1 of 2	.500
05 Brandon Hall	20 of 29	.690
10 Jay Temaat	5 of 8	.625
11 Terrence Moore	42 of 57	.737
13 Micah Swank	7 of 10	.700
21 Jevon Taylor	0 of 1	.000
23 Charles McKinne	ey 9 of 23	.391
30 Josh Pedersen	6 of 8	.750
33 Terrence Sardin	2 of 5	.400
ESU Totals	109 of 164	.664
Opponent Totals	135 of 183	.738

2015-16 Hor
Terrence Moore 17 Charles McKinney 5 Brandon Hall 3 Joshua Oswald 3 Kevin Allen 2 Josh Pedersen 1 Jay Temaat 1
Double Figure Scoring Games Terrence Moore 27 Charles McKinney 18 Joshua Oswald 12 Brandon Hall 9 Micah Swank 7 Kevin Allen 6 Jay Temaat 5 Jevon Taylor 5 Josh Pederson 3
20+ Point Scoring Games Terrence Moore 9 Kevin Allen 2 Brandon Hall 1 Charles McKinney 1 Josh Pedersen 1
30+ Point Scoring Games
Games led ESU in Rebounds 12 Joshua Oswald 12 Kevin Allen 9 Charles McKinney 5 Terrence Moore 4 Micah Swank 2 Jay Temaat 1
Double Figure Rebound GamesKevin Allen.4Joshua Oswald.2
Games led ESU in Assists Terrence Moore 18 Micah Swank 10 Brandon Hall 7 Charles McKinney 4 Jay Temaat 3
Games led ESU in Steals Terrence Moore 19 Charles McKinney 11 Micha Swank 4 Josh Pedersen 3 Kevin Allen 2 Brandon Hall 2 Joshua Oswald 2 Jevon Taylor 2 Terrence Sardin 2 Adrian Deere 1 Devin Spencer 1 Jay Temaat 1

•	et Superlatives Double-Doubles
	Kevin Allen3Joshua Oswald2
	Jositua Oswaid2
	ESU's Biggest Lead
	25 last (84-59) vs. Northeastern St.2
	February 20, 2016
	ESU's Biggest Deficit
	22 (2x) last (60-38) at Central Okla.
	January 7, 2016
	Most Points in 1st Half
	ESU 48 (2x) last vs. Northeastern St.2
	Opponent 47 vs Missouri Southern2
	Most Points in 2nd Half
	ESU49 at Northwest Mo.2
	Opponent 46 (2x) last vs. Washburn2
	Most Points in Overtime
	ESU
	Opponent 10 vs. Missouri Southernz
	Fewest Points in 1st Half
	ESU24 at Central Mo.
	Opponent 26 vs. Mo. Western
	Fewest Points in 2nd Half
	ESU27 (2x) last at Central Mo.
	Opponent 21 vs. Northeastern St.2
	Fewest Points in Overtime ESU
	Opponent 16 vs. Missouri Southern2
	opponent To ve. Miloscan coathering
	Starting Lineups
	Moore, Swank, McKinney
	Oswald, Fisher 5-4
	Moore, Swank, McKinney
	Allen, Pedersen 2-3 Moore, Swank, McKinney
	Oswald, Pedersen 2-0
	Hall, Moore, McKinney
	Oswald, Sardin1-1
	Moore, Swank, McKinney
	Oswald, Sardin1-1
	Hall, Moore, Taylor McKinney, Sardin
	Hall, Moore, Taylor
	Oswald, Sardin1-0
	Jordan, Moore, Swank
	Pedersen, Allen 0-1
	Jordan, Moore, McKinney
	Allen, Pedersen
	Hall, Moore, McKinney
	Oswald, Allen 0-1 Moore, Swank, Taylor
	Oswald, Fisher 0-1
	Moore, Swank, McKinney
	Oswald, Allen



Emporia State University Emporia State Combined Team Statistics (as of Nov 03, 2016) All games

RECORD:	OVERALL	HOME	AWAY	NEUTRAL
ALL GAMES	13-16	8-5	4-9	1-2
CONFERENCE	10-12	6-5	4-7	0-0
NON-CONFERENCE	3-4	2-0	0-2	1-2

					Total		3-Poir	nt	F-Thro	w	1	Rebou	ınds									
##	Player	gp-gs	min	avg	fg-fga	fg%	3fg-fga	3fg%	ft-fta	ft%	off	def	tot	avg	pf	dq	а	to	blk	stl	pts	avg
11	Moore,Terrence	29-29	908	31.3	180-385	.468	34-96	.354	83-123	.675	24	80	104	3.6	60	1	101	62	10	58	477	16.4
23	McKinney,Charles	27-26	679	25.1	118-234	.504	11-37	.297	49-92	.533	41	66	107	4.0	74	4	45	41	18	34	296	11.0
05	Hall,Brandon	27-5	581	21.5	83-210	.395	12-45	.267	56-81	.691	11	39	50	1.9	59	0	59	25	1	10	234	8.7
01	Oswald, Joshua	23-21	576	25.0	71-182	.390	15-47	.319	41-47	.872	34	83	117	5.1	49	0	20	38	4	9	198	8.6
30	Pedersen, Josh	29-9	608	21.0	53-119	.445	23-58	.397	47-55	.855	31	52	83	2.9	55	3	18	24	17	14	176	6.1
04	Allen,Kevin	21-11	373	17.8	70-110	.636	0-0	.000	32-46	.696	42	66	108	5.1	38	0	3	27	12	4	172	8.2
10	Temaat,Jay	29-0	502	17.3	53-138	.384	39-109	.358	12-18	.667	12	44	56	1.9	44	1	36	13	4	7	157	5.4
13	Swank,Micah	27-23	656	24.3	44-107	.411	27-67	.403	37-49	.755	24	47	71	2.6	70	1	70	31	1	24	152	5.6
21	Taylor,Jevon	28-3	322	11.5	36-98	.367	28-73	.384	6-15	.400	8	18	26	0.9	39	0	8	5	2	10	106	3.8
33	Sardin,Terrence	26-6	198	7.6	18-28	.643	0-0	.000	10-20	.500	18	19	37	1.4	45	0	1	12	11	3	46	1.8
03	Jordan,Tyler	20-2	127	6.4	14-34	.412	4-10	.400	6-11	.545	6	7	13	0.7	11	0	8	11	4	4	38	1.9
22	Spencer,Devin	14-0	123	8.8	14-28	.500	0-0	.000	4-17	.235	17	11	28	2.0	25	0	3	3	10	3	32	2.3
41	Fisher,Bradley	18-10	108	6.0	9-16	.563	0-0	.000	3-4	.750	7	11	18	1.0	37	0	3	14	5	1	21	1.2
14	Deere, Adrian	12-0	39	3.3	5-15	.333	2-5	.400	0-0	.000	3	4	7	0.6	4	0	3	4	0	2	12	1.0
02	Morgan,Sam	4-0	25	6.3	0-2	.000	0-2	.000	2-2	1.000	1	3	4	1.0	1	0	0	1	0	0	2	0.5
	Team										38	36	74					5				
	Total	29	5825		768-1706	.450	195-549	.355	388-580	.669	317	586	903	31.1	611	10	378	316	99	183	2119	73.1
	Opponents	29	5825		737-1495	.493	171-436	.392	476-653	.729	250	709	959	33.1	545	9	403	400	72	140	2121	73.1

TEAM STATISTICS	ESU	OPP		Date	Opponent		Score	Att.
SCORING	2119	2121		11/14/15	vs Sioux Falls	L	81-85	1200
Points per game	73.1	73.1		11/15/15	vs Southwest Minnesota State	L	75-80	305
Scoring margin	-0.1	-		11/24/15	NORTHWESTERN OKLA.	W	80-72	1278
FIELD GOALS-ATT	768-1706	737-1495		11/27/15	vs Eastern New Mexico	W	81-72	82
Field goal pct	.450	.493		11/28/15	at West Texas A&M	L	68-84	517
3 POINT FG-ATT	195-549	171-436	*	12/3/15	at Nebraska-Kearney	W	79-68	2113
3-point FG pct	.355	.392	*	12/05/15	at Fort Hays State	W	75-63	2895
3-pt FG made per game	6.7	5.9	*	12/12/15	CENTRAL MO.	L	72-73	1973
FREE THROWS-ATT	388-580	476-653	*	12/16/15	at Missouri Southern	L	73-78	1722
Free throw pct	.669	.729	*	12/19/15	at Pittsburg State	W	70-66	1440
F-Throws made per game	13.4	16.4		12/31/15	ROCKHURST	W	74-68	773
REBOUNDS	903	959	*	01/02/16	LINCOLN (MO)	L	65-71	1895
Rebounds per game	31.1	33.1	*	01/04/16	LINDENWÒOĎ (MO)	L	56-71	1235
Rebounding margin	-1.9	-	*	01/07/16	at Central Oklahoma	L	74-84	378
ASSISTS	378	403	*	01/09/16	at Northeastern State	L	74-76	718
Assists per game	13.0	13.9	*	01/13/16	NORTHWEST MO. ST.	W	70-63	1776
TURNOVERS	316	400	*	01/16/16	MO. WESTERN ST.	W	67-66	1034
Turnovers per game	10.9	13.8	*	01/23/16	at Washburn	L	62-70	3013
Turnover margin	+2.9	-	*	01/28/16	at Southwest Baptist	W	68-64	604
Assist/turnover ratio	1.2	1.0	*	01/30/16	at Central Mo.	L	51-61	2800
STEALS	183	140	*	02/03/16	MISSOURI SOUTHERN	Lot	97-102	2146
Steals per game	6.3	4.8	*	02/06/16	PITTSBURG STATE	W	78-66	2264
BLOCKS	99	72	*	02/10/16	SOUTHWEST BAPTIST	W	73-71	1266
Blocks per game	3.4	2.5	*	02/13/16	at Lincoln (MO)	L	70-76	990
ATTENDANCE	20619	21366	*	02/17/16	CENTRAL OKLAHOMA	W	80-70	1278
Home games-Avg/Game	13-1586	13-1521	*	02/20/16	NORTHEASTERN STATE	W	85-65	1274
Neutral site-Avg/Game	-	3-529	*	02/24/16	at Northwest Mo. St.	L	74-77	1189
			*	02/27/16	WASHBURN	L	76-86	2427
Score by Periods 1st	2nd OT To	<u>otals</u>		03/01/16	at Lincoln (MO)	L	71-73	1400

 Score by Periods
 1st
 2nd
 OT
 Totals

 Emporia State
 1013
 1095
 11
 2119

 Opponents
 1033
 1072
 16
 2121

* - Conference game